

















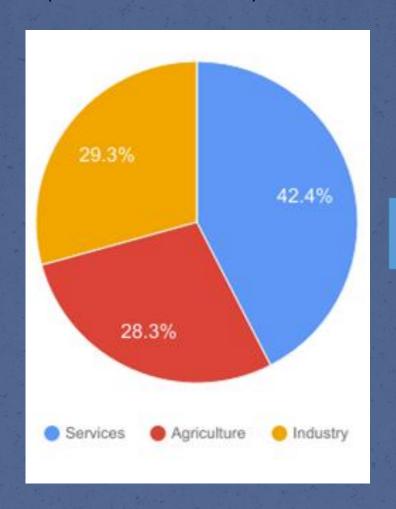






PILLARS OF GROWTH

Composition of GDP by sector, 2015



Agriculture

Real Estate and Construction

Tourism

Garment Industry



LOCATION



181,035 km²

South of the Indochina Peninsula

Bordered by Thailand, Laos, Vietnam, and the Gulf of Thailand

Landscape: low-lying central plain surrounded by low mountains

Water: Tonle Sap, Mekong River & 443km of coastline

MAIN CITIES LAOS THAILAND **SIEM REAP BATTAMBANG** PHNOM PENH VIETNAM SIHANOUKVILLE 100 km

HEAD OF STATE



King Norodom Sihamoni (since 2004)

HEAD OF GOVERNMENT



Prime Minister Hun Sen (since 1985)

POLITICAL STRUCTURE

- Constitutional monarchy with an elected government
- Multiparty democracy, political stability (for now)
- Monarch & head of state since 2004: King Norodom Sihamoni
- current ruling party: the Cambodian People's Party
- member of various international organizations including:













LANGUAGE



Khmer (official)

English (widely used)



CURRENCY



4000 Riels = 1 USD



Dollarized Economy at 85 %





CLIMATE






Green season: May to October Dry season: November to April

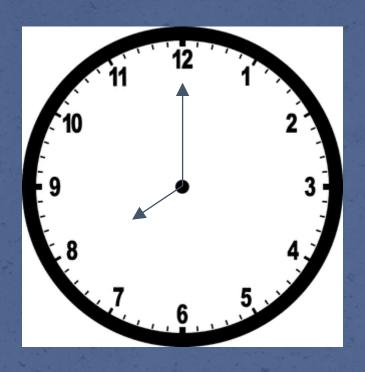


average: 27°C

TIME ZONE



London (GMT)



Phnom Penh (GMT+7)

TAX FRAMEWORK

Jurisdiction	CIT rate	VAT/Sales Tax	WHT Dividends	WHT Interest	WHT Royalties	Capital Gains Tax
Thailand	20%	7%	10%/0%	15%	15%	15% to non- residents
Cambodia	20%	10%	14%	14%	14%	none for non- residents
Lao PDR	24%	10%	10%	10%	5%	10%
Myanmar	25%	5% (3-30)	0%	15%	20%	10%/40-50%

Corporate Tax: Higher of 1% Revenue or 20% Taxable Profit

VAT: 10% Domestic Sales; 0% Export

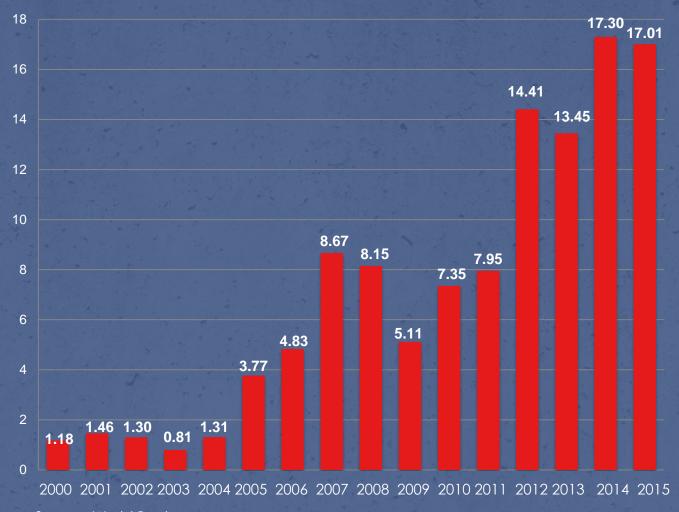
- Incentives: 3 to 9 years Income Tax Holiday or special depreciation rules
- Withholding Tax on Payments to Non-residents: 14% on interest, dividends, lease,

royalties, management & technical services fees

- Interest rate deduction caps
- Access to Preferential Tariffs
- No Personal Income Tax except Salary Income
- No tax treaties

FOREIGN DIRECT INVESTMENTS

Cambodia FDI inflows, current USD (1 unit = \$100M)



Main investors (mostly Asian)

- China
- Korea
- Vietnam
- Malaysia
- Japan

Source: World Bank

BUSINESS-FRIENDLY GOVERNMENT

Open economy

PREFERENTIAL MARKET ACCESS

Strategic geographic location

COMPETITIVE ADVANTAGES

UNTAPPED MARKET

Opportunities in all sectors

QUALITY OF LIFE

Growing middle-class

COMPETITIVE LABOR FORCE

Abundant & cheap land, labor



7%

growth

15 million population

52% <25 years old

300USD

1'159USD

GDP/capita year 2000

GDP/capita year 2016

KEY FIGURES

	Cambodia	Vietnam	Indonesia	Myanmar	Philippines
	<u> </u>	*	-		*
Population	15.58m	91.71m	257.56m	53.90m	100.70m
Land area (km2)	176'520	310'070	1'811'570	653'080	298'170
GDP/capita (US\$)	1'159	2'111	3'347	1'162	2'904
GDP growth (annual %)	7%	6.70%	4.80%	7.30%	5.90%
Median Age	24.9	30.1	29.9	28.6	23.4
Goods imports from the EU 2016	0.6bn	9.3bn	10.5bn	0.6bn	6.2bn

Sources: World Bank 2015&2016 / CIA Wolrd Factbook 2016 / ec.europa.eu

REFORMS, REFORMS, REFORMS...

Since the last election in 2013, the government has engaged in the course of reforms

New Industrial development Policy to upgrade the industrial sector

Investment law to be amended

Reforms in the Ministry of Commerce (online company registration)

Key ministries: education, environment, industry, Labor, tourism, Customs...

REFORMS, REFORMS, REFORMS...

Since the last election in 2013, the government has engaged in the course of reforms

New Industrial development Policy to upgrade the industrial sector

Investment law to be amended

Reforms in the Ministry of Commerce (online company registration)

Key ministries: education, environment, industry, Labor, tourism, Customs...





Young dynamic population



Wish to learn



Hierarchy / seniority / family



Training as a must





Yes = yes = maybe = no



CONSTRUCTION & DESIGN

- Sector is 8% of GDP, second largest contributor
- High demand for condominiums
- 915 construction projects @ \$808 million in investment in 2015
- Growing middle class require more retail space, particularly large shopping malls

WHAT DOES CAMBODIA NEED?

- New infrastructure (road, bridges, etc.)
- Equipment (lighting, furniture)
- Services (interior design)



HR, TRAINING & EDUCATION

- More than 50% of the population has less than 25 years old
- Skills gap issue
- Inadequation between needs and curriculum
- Huge needs in training in almost all sectors
- Lack of technical certifications
- Lack of technicians
- But...Cambodian workforce is highly trainable





FOOD & BEVERAGES


- F&B is 2nd largest EU import
- 44% of per capita income spent on food and non-alcoholic beverages
- Emerging middle class and expat community

CAMBODIAN MARKET DEMANDS


- Premium delicatessen products
- Baby and nutritional products
- Gourmet confectionary and baked goods
- Soft drinks, coffee and tea
- Preserved goods and FMCG

F&B TRADE MISSIONS 2018

Jan 29 – Feb 3 in Vietnam



Feb 4-6 in Cambodia



- Introduce your products directly to distributers and partners
- Meet already established European players
- Have tailor-made B2B meetings

AGRICULTURE & AGRO-INDUSTRY

Land available

Sector that has not reached its full potential.

Opportunities for more diversification & professionalization

Potential for organic and other niche products

Opportunities for supporting businesses

- Heavy machinery for farming
- Agro-processing equipment
- Targeted financing
- Services (maintenance, training...)



CONSULTING SERVICES

- Need for expertise in several fields
- Local expertise is improving
- Technical fields are needed







Largest Western
business association
in Cambodia

Supported by the
European Union via the
ICI+ program since
September 2014

Bridge between
European investors
and stakeholders in
the Kingdom

EUROCHAM EXPERTISE



SEBSEAM NETWORK



Your partners in South-East Asia

