

February 1-5, 2021

virtualtexpo.tdap.gov.pk

Organized by



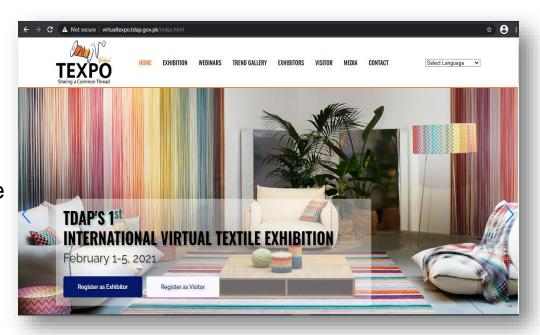
Managed by





February 1-5, 2021 | virtualtexpo.tdap.gov.pk

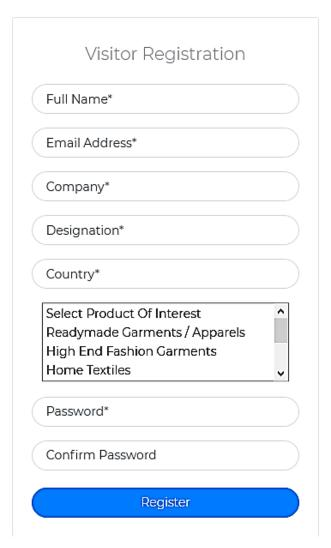
- Trade Development Authority of Pakistan (TDAP) is organizing the 1st International Virtual Textile Exhibition from February 1-5, 2021. The main objective of the event is to present country's quality and diverse textile products to the international buyers.
- Started in 2016, TEXPO is the first of its kind, to venture into the virtual arena of exhibitions. The 5-day exhibition will be open round-the-clock on virtual basis for the convenience of visitors which may visit as per their convenience of time zone.
- Leading brands and exporters from all over Pakistan are participating in the event as exhibitors.
- This step-by-step guide will give you a glimpse of the platform and available options. Video Guides will also be available on Texpo website and Virtual platform to facilitate a smooth journey to Virtual Texpo 2021.





February 1-5, 2021 | virtualtexpo.tdap.gov.pk

Step-1 – Register as Visitor
Simple Visitor Registration process.
To Register, visit
http://virtualtexpo.tdap.gov.pk/visitor.html



Step-2 – Confirm Your Registration
Upon registration, a Confirmation
Email will be received with
relevant links.



February 1-5, 2021 | virtualtexpo.tdap.gov.pk



Visitor can log in the Virtual Platform from February 1, 2021

Step-3 – Log in to the Virtual Exhibition Animated Virtual Expo Center Entrance once you log in

Login to your account

Email

Password


Remember Me





February 1-5, 2021 | virtualtexpo.tdap.gov.pk

Upon log in, an Animation will take the Visitor from Entrance to the Main Lobby passing through a branded corridor







February 1-5, 2021 | virtualtexpo.tdap.gov.pk

Step-4 – Arrive in Lobby

From the Main Lobby, Visitor is provided control to navigate as per his choice for the following activities:

- 1. Exhibition
- 2. Webinar
- Trend Gallery

Information Desk will provide information about Exhibitor List, Webinar——Schedule and details of other activities





February 1-5, 2021 | virtualtexpo.tdap.gov.pk

Step-5 – Visit Exhibition

On selection of Exhibition, Visitor will have the view of Exhibition Floor Plan

Step-6 – Select Hall

You may select Exhibition Hall of your preference by clicking the relevant hall icon

Visitor may visit Product Hall of his interest





February 1-5, 2021 | virtualtexpo.tdap.gov.pk

Step-7 – Select and Visit Booths

The selected Exhibition Hall will appear on selection and Visitor may visit virtual Booths and can review company and product details with multiple communication options.

The <u>following slides</u> will elaborate the options available to Visitor on virtual booths.

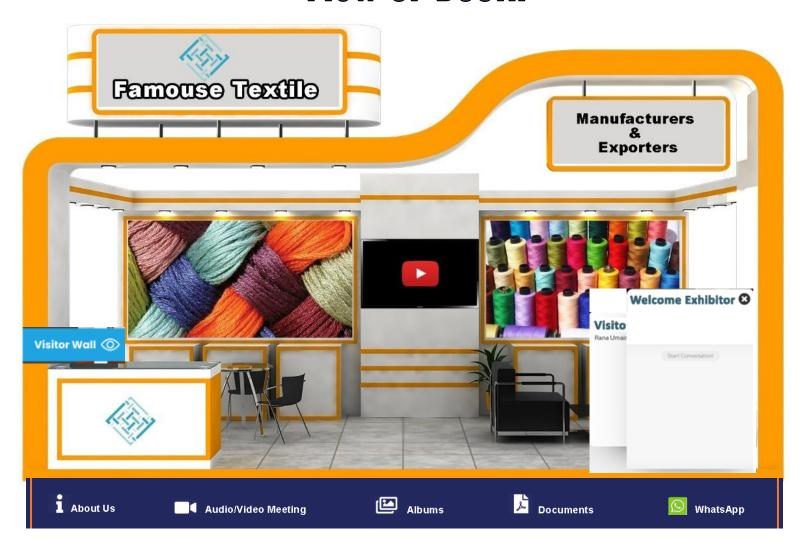
Visit booths and interact with the Exhibitors





February 1-5, 2021 | virtualtexpo.tdap.gov.pk

View of Booth





February 1-5, 2021 | virtualtexpo.tdap.gov.pk

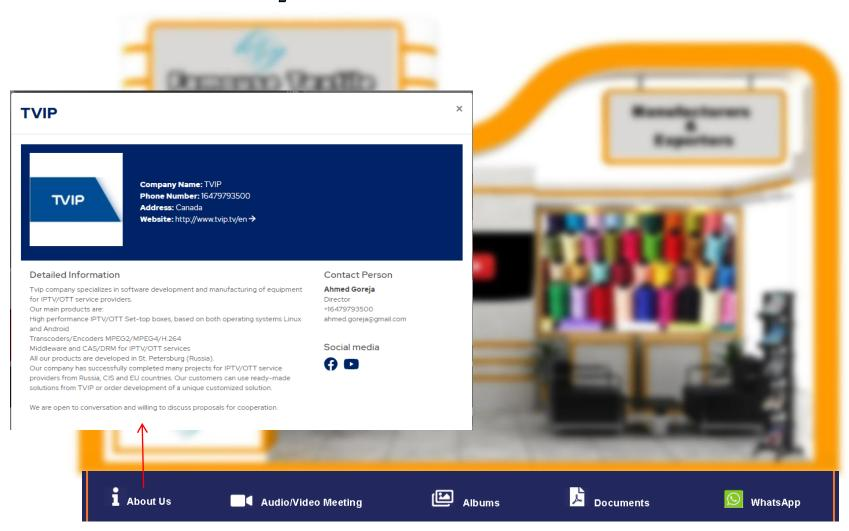
Active Visitors to be visible to Exhibitors with an option of invitation to their booths





February 1-5, 2021 | virtualtexpo.tdap.gov.pk

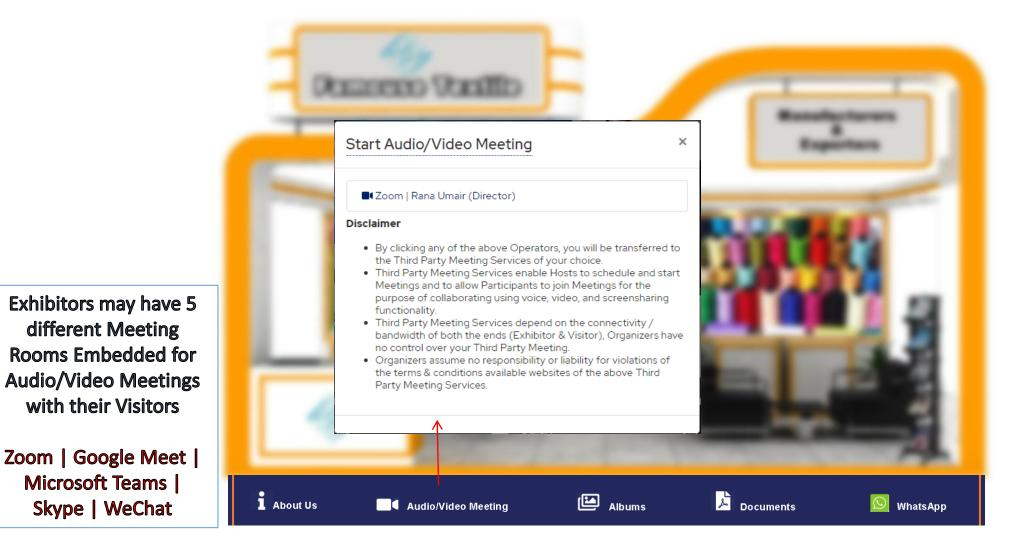
Visitor may have access to Exhibitor's Profile





February 1-5, 2021 | virtualtexpo.tdap.gov.pk

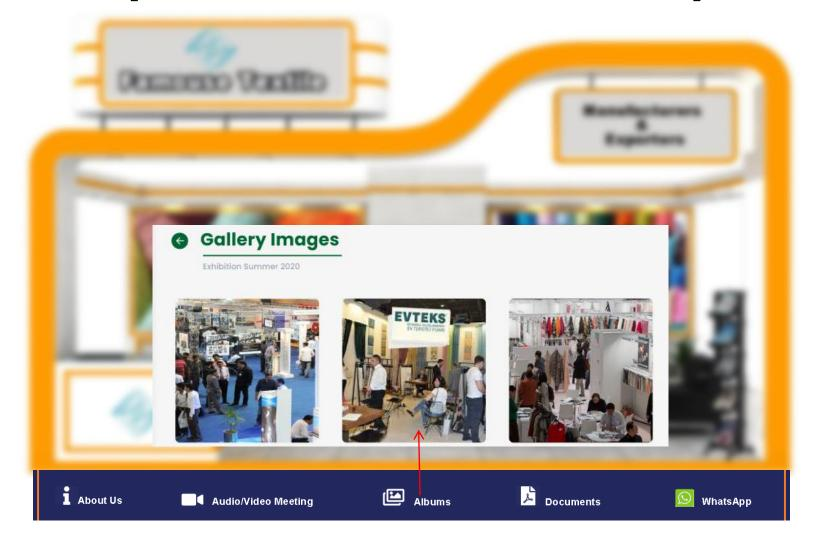
Ease of Communication between Visitor and Exhibitor





February 1-5, 2021 | virtualtexpo.tdap.gov.pk

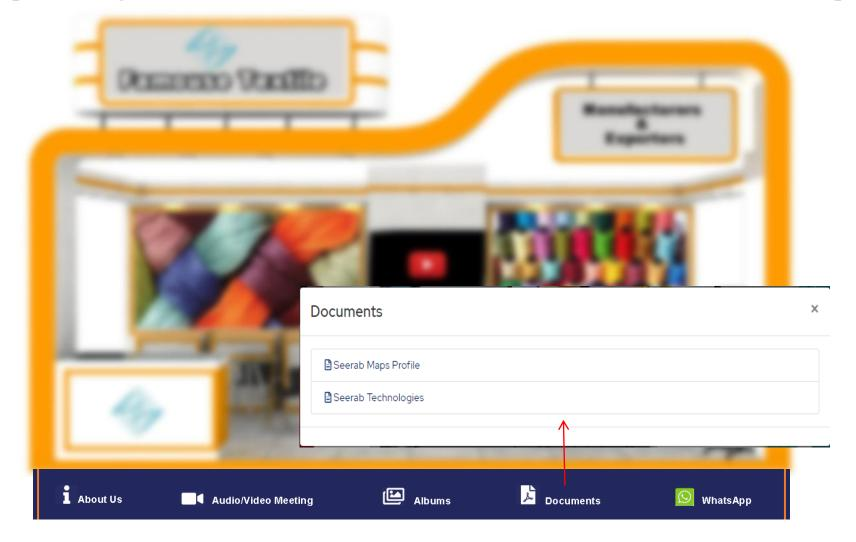
Visitor may browse Albums made available by Exhibitors





February 1-5, 2021 | virtualtexpo.tdap.gov.pk

Visitor may Read/Download the Documents made available by Exhibitor





February 1-5, 2021 | virtualtexpo.tdap.gov.pk

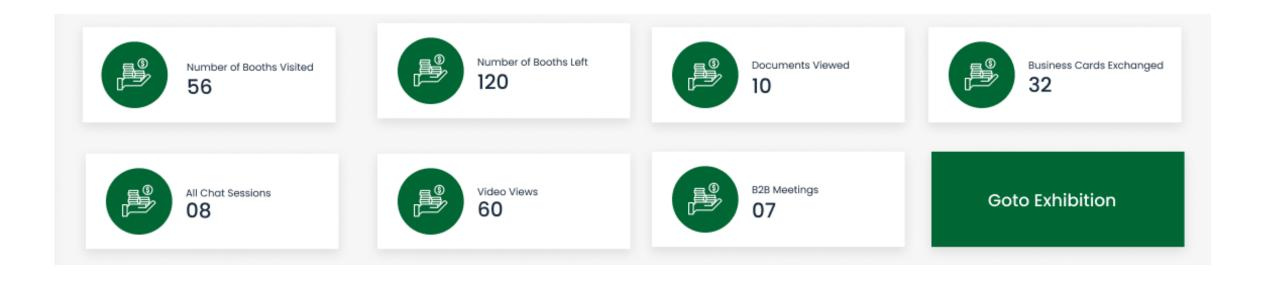
Visitor may communicate with Exhibitor by joining Whatsapp Group





February 1-5, 2021 | virtualtexpo.tdap.gov.pk

Visitor's Dashboard





February 1-5, 2021 | virtualtexpo.tdap.gov.pk

Step-8 – Arrive in Lobby

From the Dashboard, Visitor can navigate in to the Lobby and restart the journey. Same will be the option if you log in again.





Register Now!

http://virtualtexpo.tdap.gov.pk/visitor.html

Organized by



Managed by

